

Showmen - through everyday life with safety

Instruction handbook



Contents

Guidelines

for safety-related instruction for employees in showmen companies

Activities & resources in the showman's trade	3
Work clothing and personal protective equipment (PPE)	4
TSF (tripping, slipping, falling)	6
Electrical work	8
Water & Sewage	9
Hitching a trailer with drawbar	10
Securing a trailer	11
Securing a container	12
Ladders and steps, small scaffolds	13
Crane operation	16
Operation of fairground rides	18
Gastronomy	23
Fire protection	25
Escape routes	26
Disinfection and cleaning	27
Safety symbols	28

Activities & tools in the showman's trade











Work clothing and personal protective equipment (PPE)





Further information: DGUV Regulation 112-193 Use of head protection

Work clothing and personal protective equipment (PPE)



There is a risk of injury if the intended protective clothing / personal safety equipment is not






you and always wear the safety shoes, in addition to helmet, gloves and other personal safety equipment if required or



TSF (tripping, slipping, falling)





Further information: DGUV Regulation 112-193 Use of head protection - further information: BGN brief instruction session Stumbling, slipping, falling

TSF (tripping, slipping, falling)





Further information: BGN compact knowledge: ASR A2.1: Protection against falling and falling objects, entering hazard areas

Electrical work

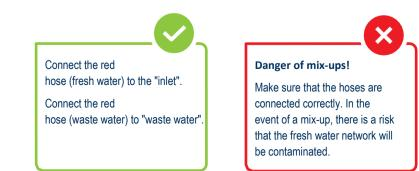
Work and repairs on electrical installations may only be carried out by qualified electricians.

The following 5 safety rules must be observed:

- **1.** Disconnection: Disconnection refers to the disconnection of all poles in an electrical system from live parts.
- 2. Secure against being switched on again.
- 3. Ensure no voltage is applied.
- 4. Earth and short-circuit.
- 5. Cover or fence off adjacent live parts.

Further information: DGUV Information 203-001, Safety when working on electrical installations

Water & sewage





Further information: Work instruction contractor

Hitching a trailer with drawbar



When hitching trailers to tractor units, do not stand between them and do not hold the drawbar up by hand.

There is a danger that you will be crushed.



X



This is the right way to do it: 1. When hitching trailers, adjust the drawbar to the correct height beforehand.

- 2. Then step out of the area between the trailer and the tractor unit and guide the person driving.
- Only step back to connect the electric and brake lines between the trailer and the tractor after hitching.

Securing a trailer

Reliable container securing















- 1. Push up the tensioning nut (A) and turn it 90° so that the pivot pin you can see in the hole is at right angles to the direction of travel.
- 2. Tighten the clamping nut and
- 3. Insert the safety device (B) so that the clamping nut can no longer turn.



Ladders and steps, small

Ladders and steps, small







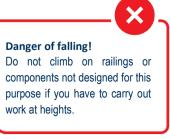
Further information: DGUV Information 208-016, Instructions for the use of ladders and steps







Further information: DGUV Information 208-016, Instructions for the use of ladders and steps









Ladders and steps, small scaffolds

Crane operation









size and secure them against falling over (if necessary).

Observe the instruction manual when using ladders. This includes, among other things:

- Do not use defective ladders
 Do not use the two upper rungs on stepladders.
- Do not use the three upper rungs on single ladders.
 Do not climb a ladder with two people
- If necessary, secure ladders against slipping away.
 Only carry out light work from ladders
- Do not lean out too far to the side.

Further information: DGUV Information 208-016, Instructions for the use of ladders and steps







Caution: danger! • to the head if a load is swinging on the crane. • to the hands if the load is set down faster than expected.

Further information: DGUV Regulation 52 Cranes



Crane operation

Operation of fairground rides




There is a danger of being hit or crushed by the load as well as a danger to your feet if you are not wearing safety shoes and the load



Always wear a helmet when using a crane. This protects your head if the load swings. Do not guide loads directly by hand, but with a guide rope. Wear gloves when doing this. This way your hands are protected and you can stay at a sufficient distance from the load.







Further information: DGUV Regulation 52 Cranes

Operation of fairground rides

Operation of fairground rides



It is **forbidden** to ride standing up while the ride is ongoing! There is a danger that you could fall down.

X

(Exception when collecting the ride chips when the ride is moving very slowly)





While the ride is ongoing, stay in the designated areas outside the hazard area and keep an eye on the ride and the guests. It is best to stand outside the barricades.



DSB _ 19

Operation of fairground rides

Operation of fairground rides



ongoing ride there is a hazard of being struck or hit by the ride or



Never try to pick up lost objects in the hazard area while the ride is moving.

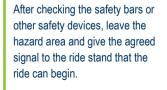
This may only ever be done after the ride has stopped and by arrangement with the person in the ride stand.



X









DSB _ 21

Gastronomy

Gastronomy



Danger of grease explosion: Never place drinks or other liquids next to the fryer.

X









The connection must then be carefully tightened. Check the seals if necessary.







Place fire extinguishers easily accessible, preferably near the

Escape





Always keep the entire width of escape and rescue routes clear so that the area can be cleared quickly in the event of danger and rescue services have quick

Disinfection and cleaning

Safety symbols





About the DSB



The Deutscher Schaustellerbund e.V. (DSB) [German Showman's Association], based in Berlin, is the world's largest professional umbrella organisation for the showman's trade in Germany with currently 92 member associations at regional level. The central tasks are the preservation and promotion of the traditional cultural and economic assets of the fair, funfair, folk festival and Christmas market.

You can find more information at https://www.dsbev.de

Deutscher Schaustellerbund e.V. Am Weidendamm 1 A 10117 Berlin

Phone: 030/59 00 99-780 Fax: 030/59 00 99-787 E-Mail: mail@dsbev.de Facebook: www.facebook.com/dsbev



